

3D Bioprinting MAAGAD

Shmulik Ittah, Ph.D. CTO

April 2018

Company history and assets

2002 to 2013



- Research performed by the university
- Know-how accumulated
- Patent granted

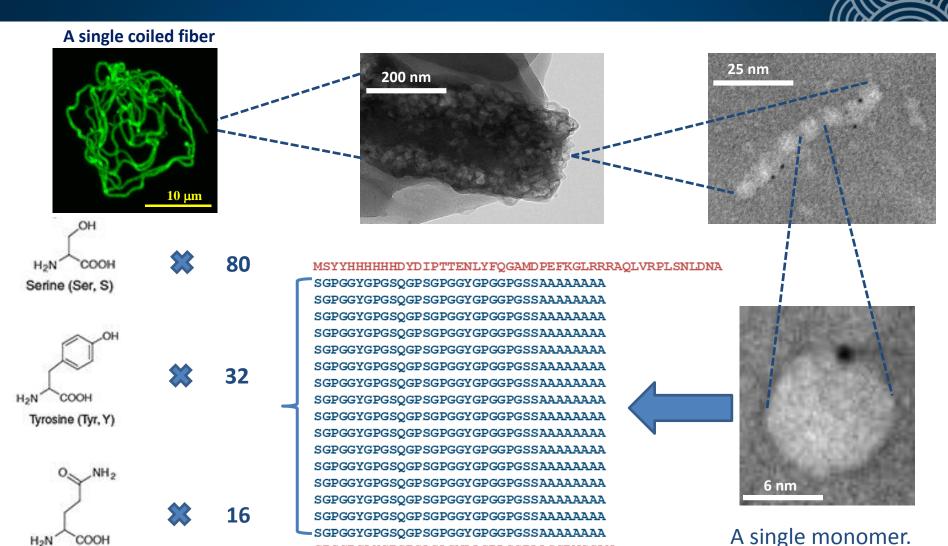
Founded 2014



- Proprietary intellectual property portfolio
 - Licensed Hebrew University patent
 - Additional PCT applications
- Multidisciplinary R&D team: biologists, chemists, engineers
- Advisors: key opinion leaders across the board
- Funding by private investors and Israel's Chief Scientist



SVX architecture, from atoms to fiber



GPSGPGAYGPSPSASASVAASRLSSPAASSRVSSAV

SSLVSSGPTNGAAVSGALNSLVSQISASNPGLSGCD

ALVQALLELVSALVAILSSASIGQVNVSSVSQSTQMISQALS

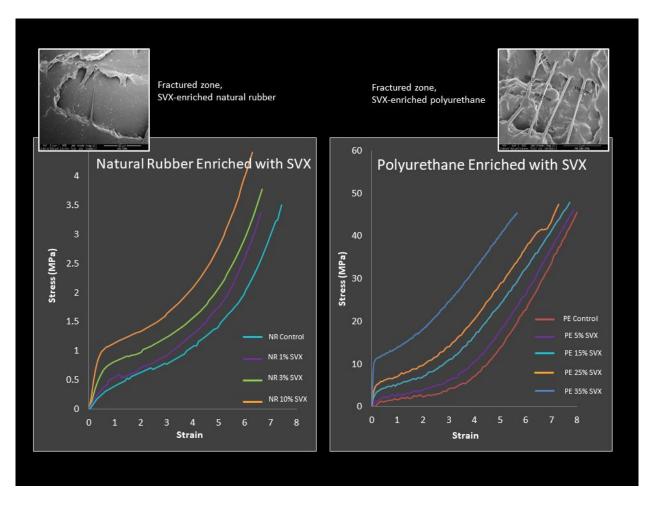


Glutamine (Gln, Q)

~720 amino acids

SVX – Based Composites

Dramatic and unique mechanical improvement

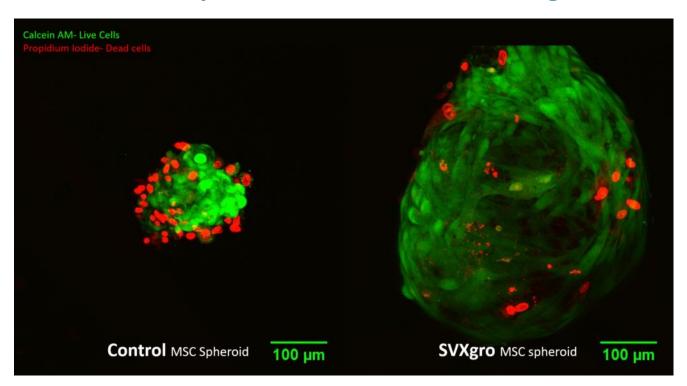





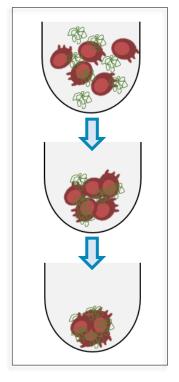
SVX as Personal Cell Scaffold (SVX™gro)



Our first product – Cell Scaffold reagent









Bio-printing Formulation Benefits From SVX

- √ Enhanced mechanical properties
- √ Enhanced biocompatibility
- √ Enhanced cell protection from shear forces during printing.
- √ Enhanced viscosity (important for "self standing")
- √ High U.V, thermal and chemical resistance (applicable for all kinds of formulations and printing methods)

